

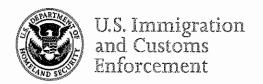
Secure Communities

Immigration and Customs Enforcement

Detention and Removal Operations Field Office Deployment Briefing

New York City, May 21, 2009





SECURE COMMUNITIES

IDENT / IAFIS Interoperability Monthly Statistics through April 30, 2009 Prepared on: May 13, 2009

Cumulative Metrics October 27, 2008-April 30, 2009

- 12% of all Interoperability transmissions have resulted in an IDENT match.
- 8% of all IDENT matches have resulted in a Level 1 identification.
- 88% of all IDENT matches have resulted in a Level 2 or 3 identification.
- 4% of all IDENT matches have resulted in U.S. Citizen (USC) identification.

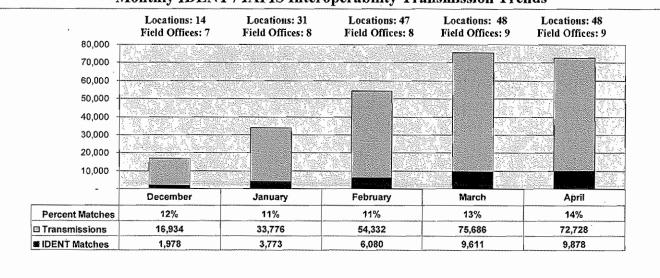
Figure 1: Cumulative Identification Data (October 27, 2008-April 30, 2009)

| Number of Fingerprint Transmissions Through Interoperability | Number of Matches (Hits) in IDENT | Type of IARs Generated by the LESC | | | | |
|--|--------------------------------------|------------------------------------|-------------------------|--|--|--|
| 266,278 | | Level 1 | 2,631 | | | |
| | 32,620 | Level 2/3 Subtotal | 28,714 31,345 | | | |
| | | USC | 1,275 | | | |
| | | Total | 32,620 | | | |

Data source: US-VISIT IDR/Single-search transaction daily report and the monthly LESC-IIDS Data Match

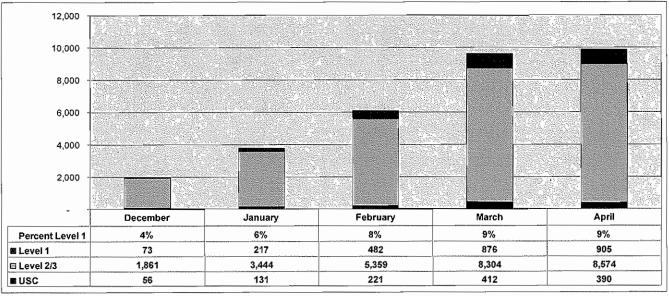
Monthly Transmission Metrics October 27, 2008-April 30, 2009

Monthly IDENT / IAFIS Interoperability Transmission Trends



Data source: US-VISIT IDR/Single-search transaction daily report and the monthly LESC-IIDS Data Match

Monthly IDENT / IAFIS Interoperability IDENT Matches Resulting in IARs



Data source: US-VISIT IDR/Single-search transaction daily report and LESC-IIDS Data Match

Monthly Outcome Metrics October 27, 2008-April 30, 2009

| All IDENT Matches (From October 27, 2008 through April 30, 2009) | | | | | | | | |
|--|---------|----------|----------|---------|----------|-------|-------|--------|
| | October | November | December | January | February | March | April | Total |
| IDENT Matches | 73 | 1,227 | 1,978 | 3,773 | 6,080 | 9,611 | 9,878 | 32,620 |
| Enforcement Actions | | | | | | | | |
| Detainers Issued after Interoperability Hit* | 4 | 330 | 592 | 747 | 1,220 | 1,613 | 1,624 | 6,130 |
| Booked into ICE Custody | 30 | 423 | 669 | 923 | 1,166 | 1,375 | 953 | 5,539 |
| Outcomes | | | | | | | | |
| Removals | 0 | 57 | 194 | 470 | 971 | 1,060 | 1,217 | 3,969 |
| Voluntary Removals | 0 | 38 | 102 | 134 | 241 | 254 | 304 | 1,073 |
| Other Removals | 0 | 19 | 92 | 336 | 730 | 806 | 913 | 2,896 |
| In Proceedings | 7 | 95 | 170 | 488 | 665 | 1,273 | 1,471 | 4,169 |
| Other Outcomes | 0 | 5 | 13 | 18 | 28 | 37 | 25 | 126 |
| Died | 0 | 0 | 1 | 0 | 0 | 0 | 0 | 1 |
| A-Proceedings Terminated | 0 | 0 | 0 | 2 | I | 6 | 0 | 9 |
| B-Relief Granted | 0 | 0 | 0 | 1 | 0 | 0 | 1 | 2 |
| E-Charging Document Canceled | 0 | 5 | 12 | 14 | 27 | 31 | 24 | 113 |
| L-Legalization - Permanent Residence | 0 | | | | | | | 1 |
| Granted | | 0 | 0 | 1 | 0 | 0 | 0 | |
| Awaiting Outcomes** | 38 | 686 | 1,167 | 2,211 | 3,745 | 6,435 | 7,248 | 21,530 |

^{*} Number of detainers issued is based on the month that the detainer was issued, not the month the individual was checked via Interoperability

** Number of IDENT matches that currently lack a case status in IIDS

| All Level 1s (From October 27, 2008 through April 30, 2009) | | | | | | | | |
|---|---------|----------|----------|---------|----------|-------|-------|-------|
| Salah Marana da | October | November | December | January | February | March | April | Total |
| IDENT Matches | 7 | 71 | 73 | 217 | 482 | 876 | 905 | 2631 |
| Enforcement Actions | | | | | | | | |
| Detainers Issued after Interoperability Hit* | 0 | 34 | 46 | 83 | 182 | 272 | 307 | 924 |
| Booked into ICE Custody | 4 | 40 | 42 | 57 | 123 | 167 | 109 | 542 |
| Outcomes | | | | | | | | |
| Removals | 0 | 7 | 19 | 41 | 54 | 81 | 93 | 295 |
| Voluntary Removals | 0 | 4 | 3 | 11 | 10 | 8 | 10 | 46 |
| Other Removals | 0 | 3 | 16 | 30 | 44 | 73 | 83 | 249 |
| In Proceedings | 2 | 16 | 17 | 108 | 170 | 368 | 391 | 1072 |
| Other Outcomes | 0 | 0 | 0 | 4 | 2 | 6 | 3 | 15 |
| Died | 0 | 0 | 0 | 0 | 0 | 0 | 0 | 0 |
| A-Proceedings Terminated | 0 | 0 | 0 | 1 | 0 | 0 | 0 | 1. |
| B-Relief Granted | 0 | 0 | 0 | 1 | 0 | 0 | 1 | 2 |
| E-Charging Document Canceled | 0 | 0 | 0 | 2 | 2 | 6 | 2 | 12 |
| L-Legalization - Permanent Residence | 0 | 0 | 0 | 0 | 0 | 0 | 0 | 0 |
| Granted | | | | | | | | |
| Awaiting Outcomes** | 2 | 19 | 20 | 69 | 227 | 428 | 490 | 1255 |

Number of detainers issued is based on the month that the detainer was issued, not the month the individual was checked via Interoperability Number of IDENT matches that currently lack a case status in IIDS